So Much Evil


As more and more people lived on the earth, God saw that evil was also growing. He saw that the only thing many people thought of was how they could do more evil things. The world was filled with violence. It hurt God deeply, and it broke His heart.


However, there was one family that tried to do right. It was Noah's family. The Bible says Noah walked with God. Noah and his wife had three sons named Shem, Ham, and Japheth.


The Lord saw that the wickedness of man was great in the earth, and that every intention of the thoughts of his heart was only evil continually. And the Lord regretted that he had made man on the earth, and it grieved him to his heart. So the Lord said, "I will blot out man whom I have created from the face of the land, man and animals and creeping things and birds of the heavens, for I am sorry that I have made them." But Noah found favor in the eyes of the Lord. Genesis 6:5-8

Follow these instructions to draw a picture representing the evil God saw on the earth like the one shown below:

- Decide if you want to draw the right half of the picture or the left half of the picture and draw it in one of the first two grids. You can draw both if you'd like. Don't worry if you can't draw every detail. Just do your best and draw as much of the picture as you can.
- Now, using a blank grid from the back of the book, try drawing the whole picture.







Identify the Image

1. Which picture represents "Birds Enter the Ark"? Circle it.








2. Which picture represents "God's Promise"? Circle it.








3. Which picture represents "So Much Evil"? Circle it.

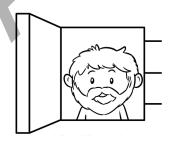







4. Which picture represents "The Ark Rests on Land"? Circle it.



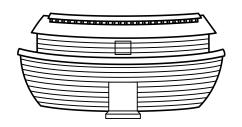




5. Which picture represents "The Rain Comes"? Circle it.










Chronological Order

Look at the pictures below. They each represent a part of the story of Noah's ark. Put a number on the line next to each event to show the order they happened in.







Answer Key

Identify the Image

6.









3.



4.



5.









8.



9.



10.



Chronological Order

__8__



__6__





