

#### Introduction

The title "Wonder of the World" has been used many times throughout history to describe sites around the world. In this unit, "Wonders of the World" include numerous wonders that have been included on various lists of wonders, both man-made and natural.

Start by reading the directions on a page. Then look at the pictures on the bottom of that page. The directions tell you how many pieces you need to make a Wonder of the World. Cut out the small pictures and rearrange them until you have a picture of a Wonder of the World. Each page will have one or more extra parts you do not need.

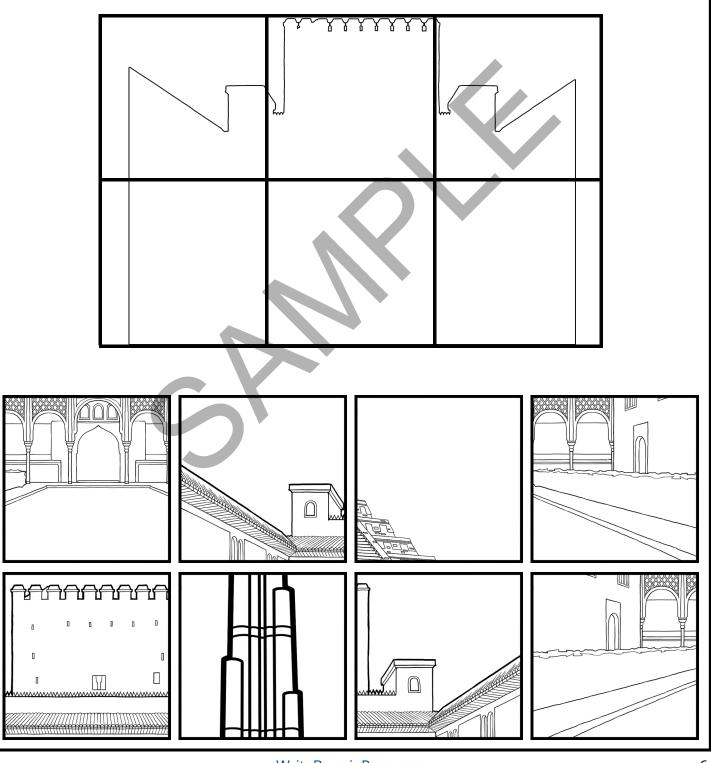
There are two sets of Wonders of the World pages. One has an outline of what your finished wonder will look like. The other set does not have the outline. You can do either set you want,





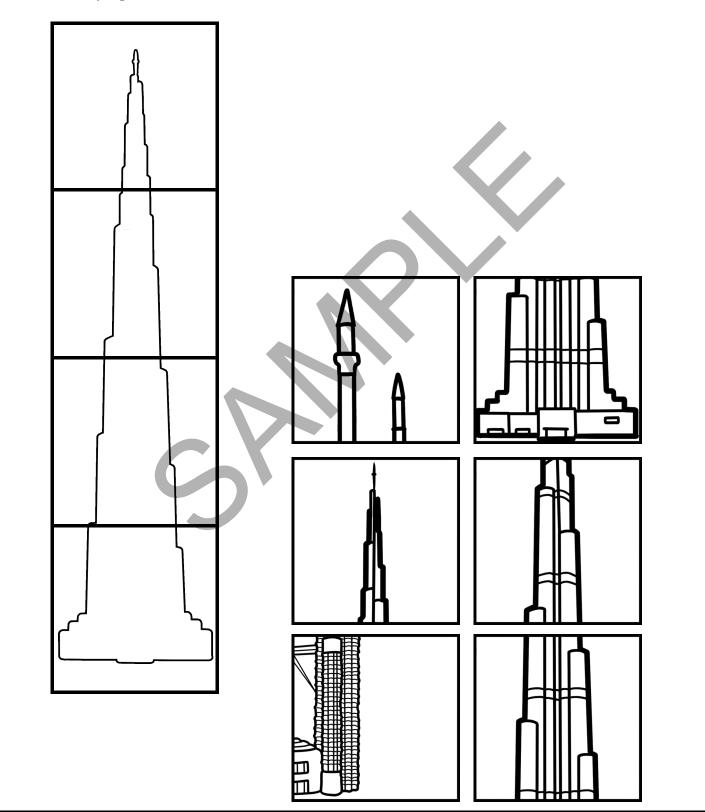
#### Alhambra

The Alhambra was built as a fortress that overlooked Granada, Spain. Building began in 1238 by Ibn al-Ahmar and continued for over one hundred years. Cut out the pictures at the bottom of the page. Paste the 6 parts of the Alhambra into the boxes at the top of the page.



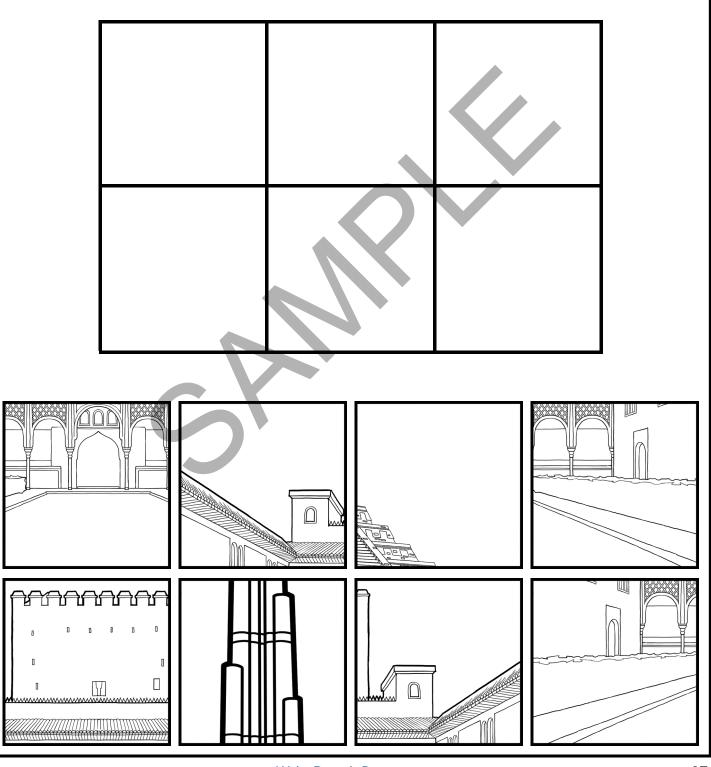
## Burj Khalifa

Work began on the Burj Khalifa in January 2004 in Dubai, United Arab Emirates. When finished, it was the highest building in the world. Cut out the individual pictures on this page. Paste the 4 parts of the Burj Khalifa into the boxes at the side of the page.



### Alhambra

The Alhambra was built as a fortress that overlooked Granada, Spain. Building began in 1238 by Ibn al-Ahmar and continued for over one hundred years. Cut out the pictures at the bottom of the page. Paste the 6 parts of the Alhambra into the boxes at the top of the page.



# Burj Khalifa

Work began of the Burj Khalifa in January 2004 in Dubai, United Arab Emirates. When finished, it was the highest building in the world. Cut out the individual pictures on this page. Paste the 4 parts of the Burj Khalifa into the boxes at the side of the page.

